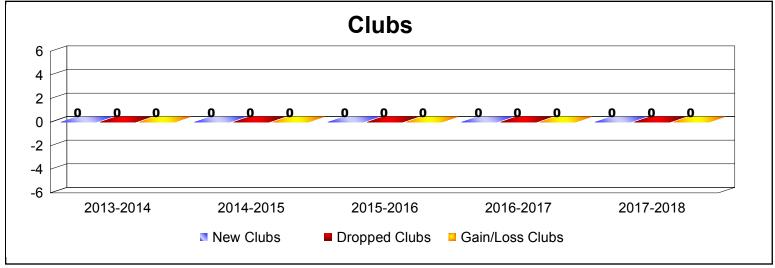
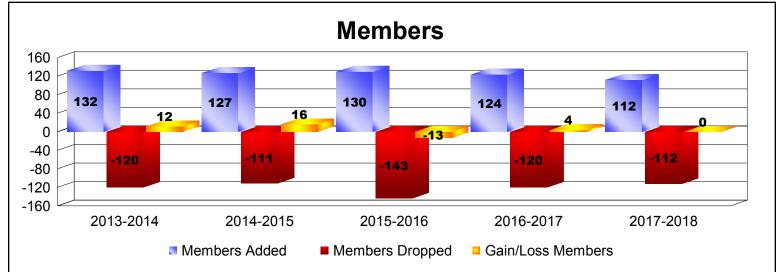
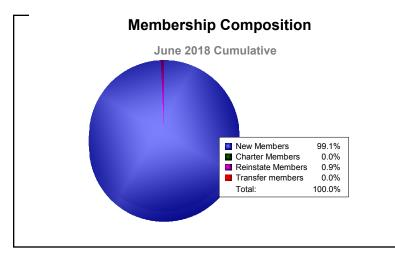
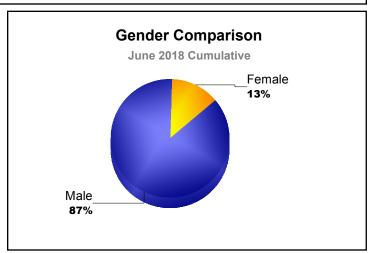
District 111WR As of June 2018 Cumulative

Year	New Clubs	Dropped Clubs	Gain/ Loss Clubs	New Members	Charter Members	Reinstate Members	Transfer Members	Total Member Added	Total Members Dropped	Gain/ Loss Members
2013-2014	0	0	0	125	0	1	6	132	-120	12
2014-2015	0	0	0	119	0	0	8	127	-111	16
2015-2016	0	0	0	123	0	1	6	130	-143	-13
2016-2017	0	0	0	120	0	0	4	124	-120	4
2017-2018	0	0	0	111	0	1	0	112	-112	0
Average	0	0	0	120	0	1	5	125	-121	4









MBR0065 Page 1 of 1 8/27/2018 9:22:36AM